

UNICEF procurement value by major commodity groups (2017)



Vaccines \$1.317 billion



Pharmaceuticals \$164.2 million



Water & Sanitation \$109.2 million



Nutrition \$219.9 million



Medical supplies \$188.8 million



Bed nets \$39.6 million



Education \$72.4 million

\$3.46 billion

of supplies + services for 146 countries and areas

\$1.438 billion

in procurement on behalf of 85 self-financing governments and partners

\$2.342 billion supplies

\$1.118 billion services

78% of UNICEF procurement is in collaboration with other UN agencies and partners

Critical functions of UNICEF Supply Division

Supplies are a direct realization of a child's rights

UNICEF's Supply & Logistics headquarters located in Copenhagen, Denmark

It is also home to the largest humanitarian warehouse

Other UNICEF warehouse hubs are located in **Dubai** and **Panama**

UNICEF's Supply
Community of 1036 supply
and logistics staff serve
children in 97 countries

- Supports results for children with an effective, efficient supply operation
- Helps meet UNICEF's Core Commitments for Children in emergencies by providing rapid response to emergency supply and logistics needs
- Contributes to influencing markets to ensure sustainable access to essentials supplies for children
- Serves as a centre of expertise and knowledge on essential supplies for children and supply chains and build capacities of national governments
- Provides procurement services to governments and development partners on strategic-essential supplies
- Establishes policies for supply chain activities
- Uses product innovation to increase results and decrease costs



unicef

Technical Support

- Emergencies
- Local kit packing
- Warehouse assesment
- Warehouse inventory management
- Training

\$107.7 million value of throughput:

- **\$ 98.7m** from Copenhagen
- 💲 6.2m from Shanghai
- **\$ 2.8m** from Dubai
- **\$ 78,000** from Panama

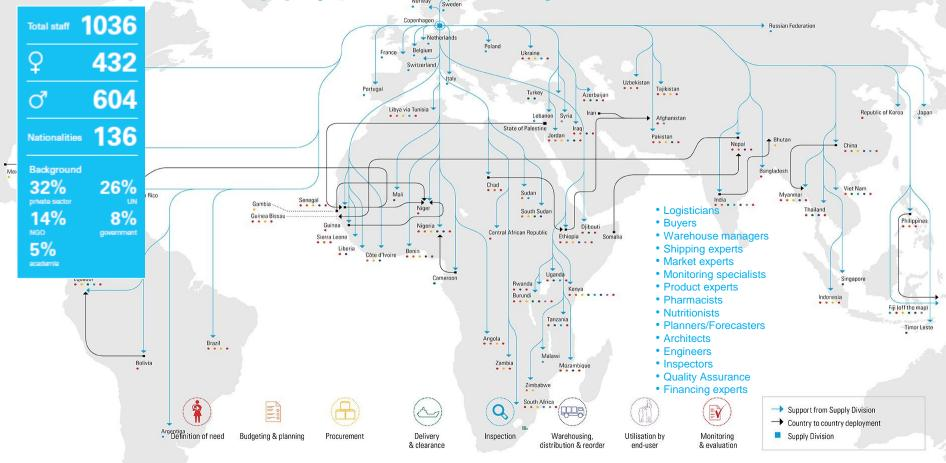
209,000 kits shipped:

- 140,000 shipped from Copenhagen
- **60,500** shipped from Shanghai
- 8,500 shipped from Dubai
- 125 shipped from Panama

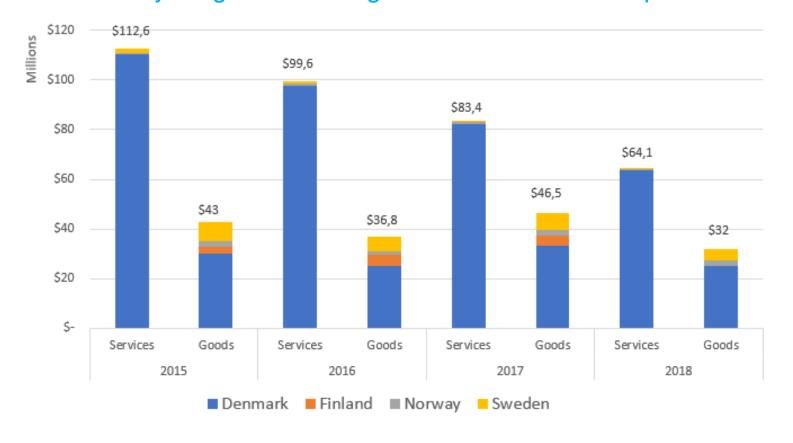
39% of outgoing orders were for emergency response

Average inventory in SD controlled warehouse/hubs, in 2017, was \$48.4 million.

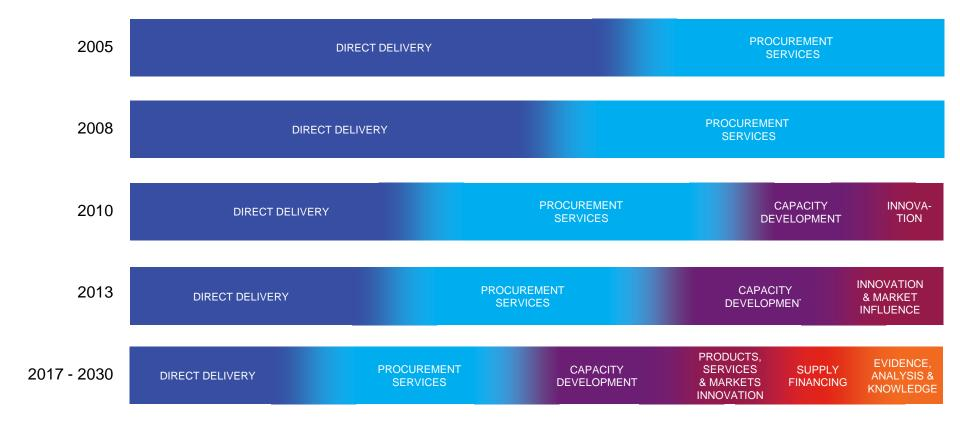
UNICEF Supply Community Notway Sweden



UNICEF's global procurement value from Nordic suppliers is largely influenced by freight forwarding services from Danish providers



UNICEF Supply Function – high level vision





Climate change, Urbanization, Migration, NCDs, Neglected diseases, GNI relevance, other macro trends

R&D Pipeline drivers of needs and gaps for children

UNICEF outcome areas and results

Transitions (e.g. GNI) Products, services for niche markets (e.g. MICs, regions)

- Scale-up of core programmes
- New products, services, & markets, incl. local
- Service delivery modes, incl. self procurement

Clean cook stoves (to reduce respiratory illness)

Climate Change	Temp. stable products/vaccines ↑disease outbreak & natural disasters Disaster risk reduction (DRR) technologies	Neglected disease	R&D pipeline of Dx, Vx, and Tx technologies Improved vector control technologies/ services
	Waterproof / floating technologies (flood-prone environments) Products / services that enhance resilience	Non-communicable disease (NCDs)	Paediatric medicines/ preventives for NCDs (Oncology, Respiratory disease, Mental health) Oral insulin, Anti-Obesity
Urbanization	Low-cost domestic toilets ↑popn. density ↑disease transmission Technologies to minimize accident risks (e.g. improve visibility of children to avoid road accidents)	Inclusion / equity	Anti-tobacco Products for children with disability Low-cost assistive devices (e.g. wheelchairs, optham.) 3D printed devices (e.g. local customised prostheses)
Migration	Service delivery modes Access to internet / telephone services for displaced popns	Technology-driven	Standards for equity, dignity, guidelines e-Book vs. Printed
Energy poverty	Solar as a power source Efficient batteries for power storage		Drone delivery / drone mapping Laptop vs. paper/pencil approaches
	Lighting for temporary structures, and off-grid locations	Clean air, water	Air quality monitoring devices Novel clean water / purification technologies

Global Supply Strategies 2018 – 2021

UNICEF Strategic Plan Goals



Cross Cutting Priorities

Humanitarian development nexus

& Gender equality

UNICEF Global Supply Strategies

UNICEF Strategic Plan Change Strategies

- 1. Programming excellence for at-scale results for children
- 2. Gender responsive programming
- 3. Winning support for the cause of children from decision makers and the wider public
- 4. Developing and leveraging resources and partnerships for children
- 5. Leveraging the power of business and markets for children
- 6. United Nations working together
- 7. Fostering innovation in programming and advocacy for children
- 8. Using the power of evidence to drive change for children

Products & Markets

Science of Delivery

Services

Humanitarian Development Continuum

National Systems Strengthening

Financing & Domestic Resource Mobilization

Supply Community

Monitoring

Optimizing UNICEF Supply

Strengthening Organizational Excellence

Product innovation, market influencing and partnering with business

Global and local markets oriented towards need of children, contributing to the achievement of Sustainable Development Goal (SDG) targets

Influence global and local markets—
breaking down market barriers that inhibit children's access to essential supplies.

Deepen our private sector partnerships, understanding their core businesses, innovation and advocacy to improve children's lives.

Pursue a research and development pipeline of vaccines, medicines and technologies to drive progress for children.



Strategic
procurement to orient
markets towards the
current and future
needs of children

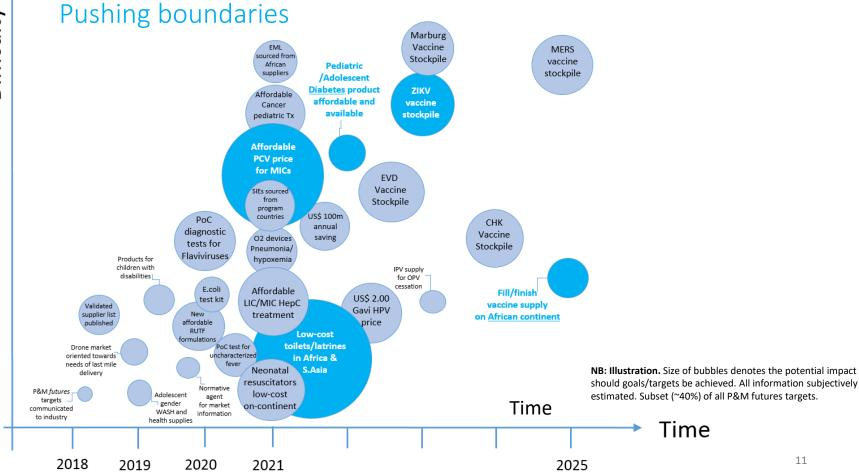


Collaboration to drive product development and consolidate market engagement across buyers/donors to benefit children



Product innovation to facilitate access to fit-for-purpose strategic essential commodities for children

Products & Markets futures goals/targets:



How UNICEF drives R&D/product innovation: High-level tactics



Identification and communication of need

- Market surveys and pipeline assessments to ascertain product gaps
- Creation and launch of target product profile (TPPs) with key stakeholder to communicate desired performance and characteristics



Open and transparent engagement with partners and industry throughout

- Creation of demand forecasts
- **Convene partners & industry** to exchange knowledge, and communicate forecasts and TPP, and to gain understanding of stakeholders' challenge and needs.
- Open communication, pre-tender, to communicate procurement approach

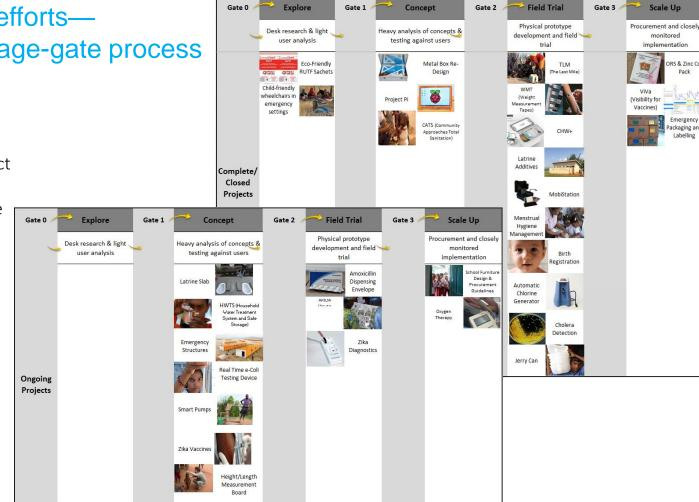


Incentivise development

- Establishment of an **pull mechanisms** such as Advance Purchase Commitment (APC) to reduce demand uncertainty risks for manufacturers who invest in R&D towards new products.
- Follow up with procurement
- Plan for scale

Product Innovation efforts— Progress and the stage-gate process

- During 2014-2017, SD refined its model for product innovation. Moved several projects into scale up phase
- For 2018-2021, expect to accelerate these efforts... ...with even more product innovations on pathway to scale between 2022 and 2025



ORS & Zinc Co

Emergency Packaging and

Labelling

How UNICEF influences markets and drives innovation: High-level tactics

Publicly share analysis of market

- Reduce asymmetries of information
- Set aspirational targets
- Reflect market planning horizons
- Work through different entry points
- Dialogue & take into account business views
- Convene industries for side-by-side discussions



Decide on tactics based on the target. E.g.,

- Type of procurement modality
- Duration of forecast
- Define and issue a Target Product Profile
- Employ special contracting (e.g. AMC, guarantee, pre-pay for quantities)
- Bring in advisory boards of experts / external stakeholders

Draw on different influence, tactics and mandate (e.g., UNICEF, MSF, BMGF, WHO)

- Debate
- Coordinate market actions
- Let others inside—while maintaining COI, confidentiality, authority





Familiarize yourself with UNICEF Supply

Supplies and Logistics

Supply home

About Supply

The UNICEF Supply Chain

Partnerships

Influencing markets

Commitment to transparency

Supplies on the way

Procurement and Supply Management Systems

Warehouse operations

The Supply Community

Annual Report

For suppliers and service providers

Procurement Services

ngthening supply

Supply Annual Report 2016



<< Previous page

In 2016, UNICEF pro children in 147 count strategic procuremer supplies, that saved

Supply Annual Rep


Throughout 2016, UI saving commodities social inclusion for e achieving economic

The Report features nealth systems: vac commodity compare 2016, UNICEF procu children under 5

The report's breakdown of key detailed annexes identifying supplemental value is a useful information source

ous nage

Supply Annual Report 2017



Supply Annual Report 2017: Sustainable Access

In 2017, UNICEF procured \$3.46 billion in supplies and services for children in 150 countries and areas. Partnerships, competition, and strategic procurement contributed to price reductions for vaccines and other supplies, saving \$394.6 million for governments and donors.

Throughout the year, UNICEF's focus on delivering sustainable access to life-saving commodities yielded results in health, education, protection and social inclusion. While uninterrupted and reliable supply addressed a wide range of needs for children and their families, strategic procurement and logistical approaches also contributed to social, economic and environmental sustainability. This was achieved through collaborations with industry, governments, partners and beneficiaries, and a dedicated and agile professional community in the UNICEF supply function.

To download a copy of the Annual report click here. (pdf)

suppliers by country.

Find out what UNICEF procures

Supply home

About Supply

For suppliers and service providers

Become a supplier

UNICEF supplies

Procurement **Policies**

Technical Standards

Technical Bulletins

Quality Assurance

Bidding Opportunities

Tender Calendars

Contract Awards

Supplier meetings

Target Product **Profiles**

Procurement Services

Strengthening supply chains

Immunization

Health emergency supplies

Technical Standards HIV

UNICEF supplies

Offshore Supplies

The bulk of UNICEF offshore (global) procurement is for essential commodities for children. These include:

- Vaccines and immunization supplies
- Pharmaceuticals and micronutrients
- · Medical supplies and equipment
- Educational supplies
- Therapeutic foods
- Vehicles
- IT equipment



The 2,000 (approximate) standard commodities procured by UNICEF are listed in the Supply Catalogue. The catalogue provides technical specifications for most items. UNICEF does not procure any type of used or second-hand merchandise.

Local Procurement

UNICEF Country Offices also procure a range of commodities. However, local procurement is not allowed for vaccines, auto-disable syringes, safety boxes (for disposal of injection equipment), pharmaceuticals, micronutrients and therapeutic foods. Suppliers should contact their nearest UNICEF Country Office for further information

Food and Clothing

UNICEF does not procure food, other than specific therapeutic foods for use in emergency situations. Generally, UNICEF does not procure clothing, except in limited quantities for very specific emergency situations.

Special Projects

In rare cases, UNICEF procures goods and services that fall outside the major commodity groups listed above. These goods are usually for special projects or emergency programming, and need to be procured at short notice. Please consult our Expressions of Interest on a regular basis for current requirements.

ShareThis

RSS feed

Frinter friendly

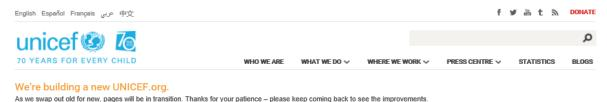
Children need your help



Children worldwide need your help right now. Please donate what you can today.

DONATE NOW

Become a supplier and express interest



Supplies and Logistics

Supply home

About Supply

For suppliers and service providers

Become a supplier

UNICEF supplies

Procurement Policies

Technical Standards

Technical Bulletins Quality Assurance

Quality Assuranc

Bidding Opportunities

Tender Calendars

Contract Awards Supplier meetings

Target Product

Target Produc Profiles

Procurement Services

Become a supplier

UNICEF supplier

UNICEF:

- only purchases goods and equipment to implement its mandate;
 purchases primarily from manufacturers and authorized representatives;
- evaluates and registers suppliers with which it does business:
- oranamos una registoro supplioro trial trinoli il acc
- uses competitive tendering for all procurement;
 invites an appropriate geographical range of suppliers to tender;
- purchases products that comply with recognised <u>technical standards</u>;
- does not purchase from companies employing child labour, nor manufacturers of land mines and their components.
- does not purchase from companies found to have undertaken unethical, unprofessional or fraudulent activities.

If your company sells items of interest to UNICEF, complies with our <u>procurement policies</u> and has export capabilities, you are invited to send your company profile following the steps described below. If your profile matches our needs, we will contact you for further information.

Application to become a UNICEF supplier

UNICEF is interested in diversifying its supplier base and in finding new suppliers that can provide quality goods at competitive prices. By searching in the on-line UNICEF Supply Catalogue, companies can determine if they can supply products that either exactly match, or are similar to the products we procure.

ShareThis

RSS feed

Printer friendly

☑ Email this article

Children need your help



Children worldwide need your help right now. Please donate what you can today.

DONATE NOW >

Invitations for Expressions of Interest (EOI)

WWW.UNICEF.ORG/SUPPLY

Learn about our view on key markets

Supply home

About Supply

For suppliers and service providers

Procurement Services

Strengthening supply chains

Immunization

Health emergency supplies

HIV

Malaria

Medical devices

Supplies for children with disabilities

Medicines

Nutrition

Water & sanitation

Education

Emergencies

Market Influencing

A strategic focus on essential supplies

UNICEF focuses on commodities that are essential for the needs of children and contribute to the achievement of the Sustainable Development Goals (SDGs). Some commodities are easily available and affordable, while the availability of others is limited, or in some instances, non-existent in the quality and price required, UNICEF places a strategic focus on these supplies to shape healthy markets. UNICEF seeks to inlfuence the market to achieve affordable prices, diversified supplier bases, competitive market landscapes, and quality products, fit for purpose, and in the right form for children.

UNICEF seeks to reduce the market barriers and constraints for existing and future products, as well as help develop new products to meet the programmatic needs of children, and build local level capacity to sustain development. Influencing markets requires an understanding of market forces, accurate forecasting, analysis, information transparency, engagement with industry, and a drive to achieve the best possible outcome for children.

Some of UNICEF's Key Market Information Resources

Market Notes



Key product and market information anaylsis

Market Dashboard



supply markets

Price Database



High-level analysis of 69 key Price transparency based on commercial terms



Financing options and sources in support of SMEs

ShareThis

RSS feed

Frinter friendly

✓ Email this article.

Children need your help



Children worldwide need vour help right now. Please donate what you can today.

DONATE NOW

For suppliers and service providers

Tender Calendars

This page contains the plans for issuance of tenders by UNI DIVISION

Interested eligible suppliers are encouraged to submit:

a) A covering letter expressing their interest in accordance with requirements in each bid plan

Contract Awards

UNICEF procures commodities from suppliers whom since January 2001. Only contracts at c

September 2006. From 1 October 2006. contr that Long Term Arrangements (LTAs) based or

Documents attached below are in PDF format.

b) Relevant information about their company (company profile)

N.B.: Companies interested in participating Nations Global Marketplace. Visit the followi www.ungm.org

- 2018 Tender Calendar Project Suppor
- 2018 Tender Calendar Education Unit
- 2018 Tender Calendar WASH Unit
- 2017 2018 Tender Calendar Vaccines
- 2017 Tender Calendar (revised) WAS
- 2017 Tender Calendar Medical Device
- 2017 Tender calendar Contracting Ces
- 2017 Tender Calendar Essential Medicin
- 2017 Tender Calendar Nutrition Unit
- 1917 Tender Calendar Education Unit
- 7 Tender Calendar Safe Injection Devices and Waste Management

2017

ber [PDF]

nder Calendar- Medical Devices

Supplier meetings

UNICEF Supply Division Bidders Conference Ready Made Kit Procurement for Education Items 7-8 November 2017. Copenhagen, Denmark

UNICEF Stakeholder Consultation on Real Time E. coli Testing Devices 22nd November 2016

UNICEF Zika Vaccine and Diagnostics Industry Consultation 11-12 May 2016

11-12 November 2014: UNICEF Industry Consultation on Personal Protective Equipment needs in Ebola response

For information related to previous suppliers meetings please see below links.

Long-Lasting Insecticidal Nets suppliers meetings

For more information on the UNICEF Supply Committy nes suppliers meetings

WWW.UNICEF.ORG/SUPPLY

How we work with businesses and industries



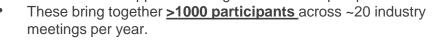
Targeted **bilateral engagement with companies** including at Executive/President-level to establish positive relationships, and to discuss strategic issues including to influence of R&D pipelines.



Regular engagement with industry associations (e.g. IFPMA, DCVMN) for pan-industry reach and to understand industry trends.



Convenes the industry-wide forums by segment/product group on a (bi)annual basis for dialogues on strategic direction, to understand supplier challenges and market perspectives.



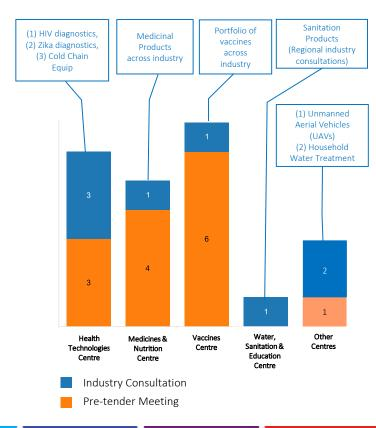


Various interaction with industry are based on fairness, transparency, while at the same time ensuring confidentiality of commercially sensitive information.



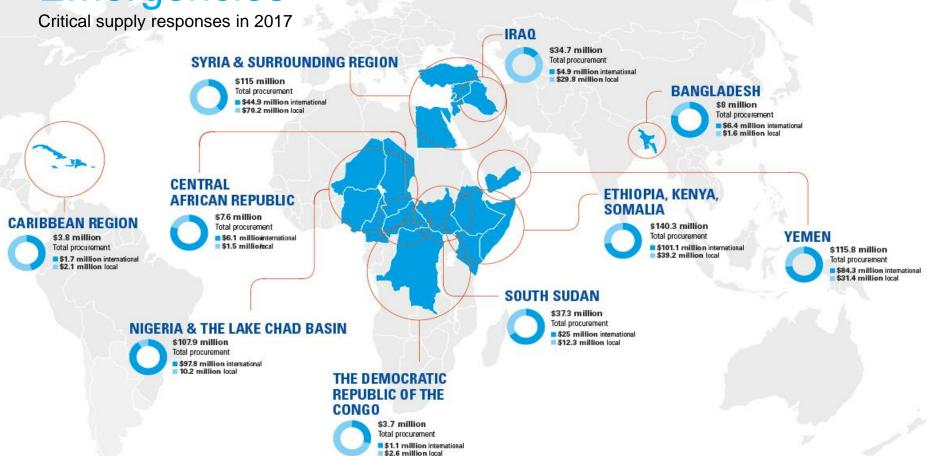
Publishes strategic market information (e.g. market analyses, demand/supply volumes, pricing, procurement plans, etc.) to reduce market information asymmetries ultimately to improve market functioning.

2018 Industry Meetings

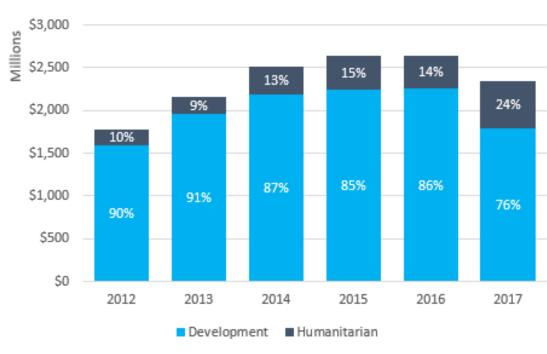




Emergencies



Humanitarian vs Development Supplies 2012-2017



Procurement for humanitarian response has grown steadily since 2013 – coincided with increasing number of countries in protracted crises

⇒ Humanitarian supply-side response is a growing part of UNICEF procurement efforts...

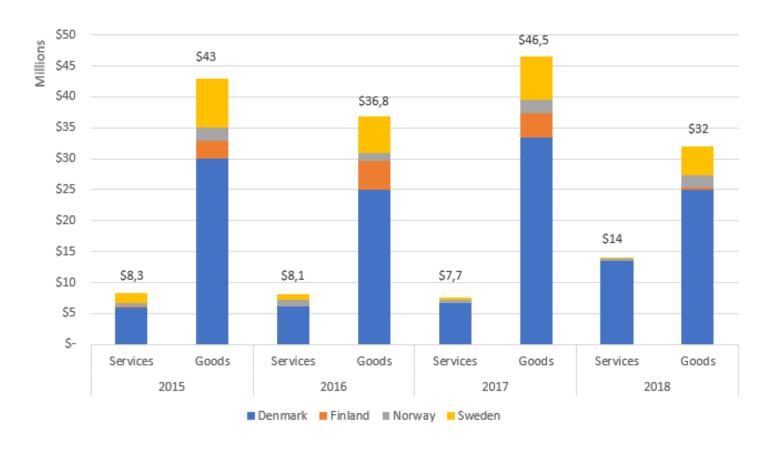
Sources: UNICEF Supply Division, data on file, 2018

NB: Value of goods received by UNICEF, both including Procurement Services and Programme orders. Excludes services.

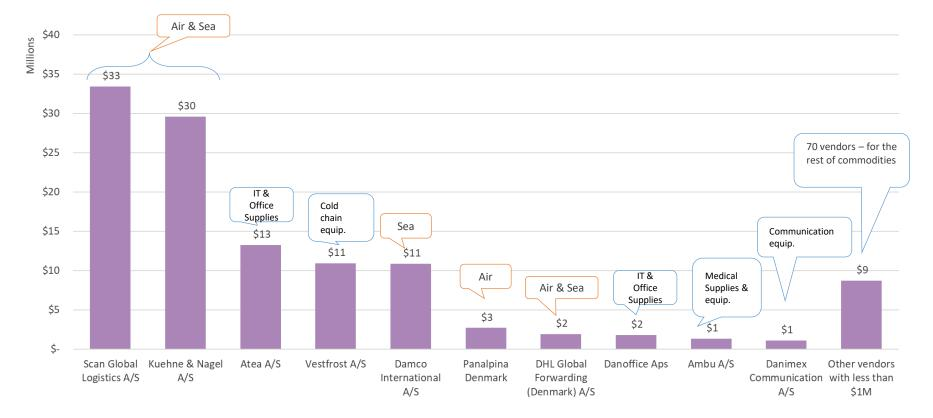
NB2: Assigned any procurement coded to a country categorized as L2 or L3 status at time of procurement humanitarian response. All other procurements assumed to be development-related procurement. Former will include procurements for routine programmes in protracted crises etc. => This underscores the false dichotomy between Humanitarian and Development efforts.

NB3: Data on L1-L2-L3 status only available from 2012 through end July 2017 (year to date—ytd)

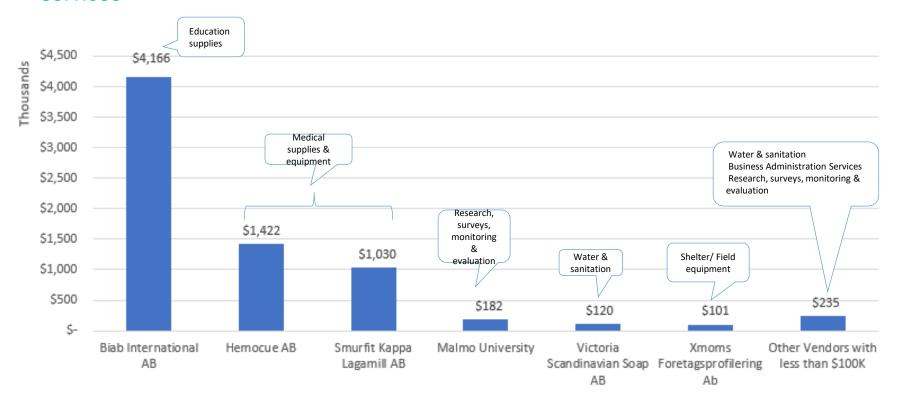
Excluding international freight services, UNICEF's global procurement value from Nordic suppliers shows a slight increase through the period



Focus on <u>Denmark</u>, 2017: 5 international freight forwarding service providers represented 68% of total procurement value; in addition, Danish suppliers provided mainly IT & office supplies and cold chain equipment and related services



Focus on <u>Sweden</u>, 2017: the main commodities provided by Swedish vendors are education supplies, medical supplies & equipment and the research & monitoring services



Focus on Finland & Norway, 2017: the main commodities provided by Finnish and Norwegian vendors are cold chain equipment, nutrition supplies and education supplies

